



821-NC-04

1 LIGHT TYPE E14 MAX 42W

FINISH

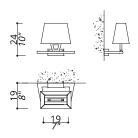
Structure in L_57 (white finish); details and connection box in F_31 (polished nickel finish).

SHADE DIMENSIONS

cm. W24 x D.14 x H.17

SHADE FABRIC

TS04 (white chinette)



NOTES





821-BB-24

1 LIGHT TYPE E14 MAX 42W

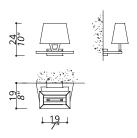
FINISH

Structure and connection box in F_13 (burnished brass finish); details in F_10 (natural brass).

SHADE DIMENSIONS cm. W24 x D.14 x H.17

SHADE FABRIC

TS24 (gold trevira wave)



NOTES





823-NC-04

3 LIGHT TYPE E14 MAX 42W

FINISH

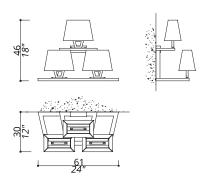
Structure in L_57 (white finish); details and connection box in F_31 (polished nickel finish).

SHADE DIMENSIONS

cm. W24 x D.14 x H.17

SHADE FABRIC

TS04 (white chinette)



NOTES





823-BB-24

3 LIGHT TYPE E14 MAX 42W

FINISH

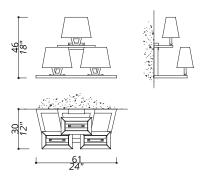
Structure and connection box in F_13 (burnished brass finish); details in F_10 (natural brass).

SHADE DIMENSIONS

cm. W24 x D.14 x H.17

SHADE FABRIC

TS24 (gold trevira wave)



NOTES